

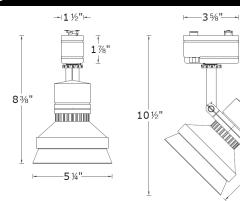
615 South Street Garden City, NY 11530 Tel:516-515-5000 Fax:516-515-5050 www.waclighting.com

CATALOG NUMBER	<u>TYPE</u>
PROJECT	

PRECISION SPOT - LINE VOLTAGE TRACK HEAD

SERIES 727





Ordering Matrix		
Model	Finish	Accessories

JTK-727	BK	WT	BK/PT	See accessories table
---------	----	----	-------	-----------------------

Ordering Example (model - finish + optional accessories): JTK-727-BK/PT + LENS-30-HCL + LENS-30-DIC-BLU

Proc	uct	Detai	I۶

Description: Line voltage track heads using PAR30 lamps. Designed for use

with WAC and W2. J & J2 series track. In addition they may fit other manufacturer's original track (consult factory for specific

brands).

Materials: Die-cast aluminum fixture, cap ring and check ring. Heavy

gauge aiming screws painted to match fixture finish.

Socket: Medium base 250V porcelain socket with nickel-plated copper

screw shell.

Aiming: 350° horizontal rotation and 90° vertical aiming with built-in

degree scales on fixture. Two aiming screws (one on each side

of fixture) allow for locking fixture aiming angle.

Lamping: Re-lamps from the front using medium base PAR30 lamps, 75W

max.

Finish: Abrasion resistant paint finish. Available in Black (BK), White

(WT), and Black on Platinum (BK/PT).

Listing: UL & CUL Listed. Patent Pending.

Specification Features

- Specification grade die-cast aluminum fixture with integral aiming indicators to assure precise directional adjustment.
- Threaded easy turn check ring within lens cap allows for multiple captive accessories.
- PAR30 lamp beam patterns available in 9, 12, 25, 30 & 50 degrees to allow application specific lighting.
- The 727 series track head utilizes the second circuit on the J2 style track with the use of the JClip.
- Accommodates one lens and one accessory.
- 5 year product warranty.

Track Adaptor Information

Standard Adaptor For J style W2 & W.A.C track



J2 Adaptor For J2 style W2 & W.A.C track



JCLIP Ordered when using track heads on 2nd circuit of J2



Compatible Accessories

LENS-30-DIC-COLOR

Dichroic Lenses

LENS-30-COLOR Color Lenses

AMB = Amber ; BLU = Blue ; GRN = Green RED = Red ; YEL = Yellow

LENS-30-HCL

Honeycomb Louver



LENS-30-CRL Cross Louver



HOOD-095-BK

Light Deflecting Hood for wall wash application



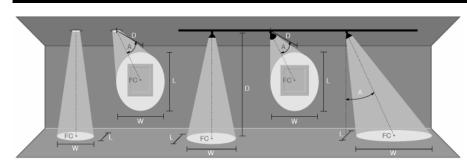
LENS-30-UVF **UV** Filter

LENS-30-FR Frosted Lens LENS-30-SPR

Spread Lens LENS30-BEL

Beam Elongating Lens

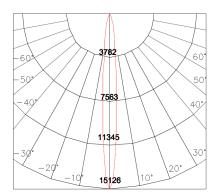
Photometry



D Distance To Fixture From Wall Or Floor FC Initial Footcandle Level At Center Of Beam Beam Length (where candlepower drops to 50% of maximum)

W Beam Width (where candlepower drops to 50% of maximum)

75W	PAR30 N	NSP (10 E	DEG)
	0° Aimin	g Angle	
D(ft)	FC	W	L
6	420	0.9	0.9
9	187	1.4	1.4
12	105	1.9	1.9
15	67	2.4	2.4
	45° Aimir	ng Angle	
D(ft)	FC	W	L
6	149	1.9	1.3
9	66	2.9	2.0
12	37	3.8	2.7
15	24	4.8	3.3
12	37	3.8	2.7



75W PAR30 NFL (25 DEG)			
	0° Aimin	g Angle	
D(ft)	FC	W	L
6	115	2.7	2.7
9	51	4.0	4.0
12	29	5.3	5.3
15	18	6.7	6.7
	45° Aimir	ng Angle	
D(ft)	FC	W	L
6	41	5.6	3.8
9	18	8.4	5.6
12	10	11.2	7.5
15	7	14.0	9.4

1039 60°
2078
3116
-20° -10° 4155 10° 20°

75W PAR30 FL (40 DEG)					
	0° Aimin	g Angle			
D(ft)	FC	W	L		
6	62	4.4	4.4		
9	27	6.6	6.6		
12	15	8.7	8.7		
15	10	10.9	10.9		
	45° Aiming Angle				
D(ft)	FC	W	L		
6	22	10.1	6.2		
9	10	15.1	9.3		
12	5	20.1	12.4		
15	3	25.2	15.4		

