ROLLS - model: 190

Low Voltage Quick Connect™ Luminaire

WAC LIGHTING

Responsible Lighting®



Fixture Type:	
Catalog Number:	
Project:	
Location:	

PRODUCT DESCRIPTION

Low voltage track head with 360° horizontal rotation and 90° vertical adjustment aiming flexibility. Constructed from machined brass.

SPECIFICATIONS

Construction: Machined brass construction. All metal track head parts with metal spring band to retain shade. Shades are either glass or metal.

Finish: Available in Dark Bronze (DB) powder coat paint finish and electroplated Brushed Nickel (BN).

Lamping: Accepts 12V LED MR16, Halogen MR16 lamps up to 50W max (order lamp separately).

Dimming: Dim to 10% depending on system power supply. Use ELV (electronic low voltage) dimmer with electronic transformer. Use magnetlic low voltage dimmer with magnetic transformer.

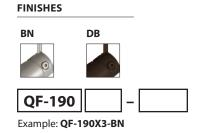
Standards: UL & CUL Listed.

FEATURES

- Compatible with all Quick Connect[™] rail and track systems when using the proper adapter (see adapter chart on next page)
- Use on all Quick Connect[™] Canopies (see canopy options on next page)
- Additional extensions are available up to 48"
- 360° horizontal rotation and 90° vertical adjustment
- 5 year WAC Lighting product warranty

ORDER NUMBER

Model #	Lamp	Exten	sion	Shade		Fini	sh
QF-190LED	LED 12V 8W MR16 Included	X3 X6 X12	3" 6" 12"	115 116	G115 Shade included G116 Shade included	BN DB	Brushed Nickel Dark Bronze
QF-190	Halogen 12V 50W max MR16 (Sold Separately)	X3 X6 X12	3" 6" 12"			BN DB	Brushed Nickel Dark Bronze



GLASS AND SHIELD OPTIONS (ORDER SEPARATELY)

G111			G112		G113		G114 c	ased glass	s		G115 m	nesh	G116 so	olid
21/4"W×	1¾"H		2½"W×	1¾"H	3%"W×	1%"H	25/8"W×	2½"H			2¼"W×	1¾″H	2¼"W×	1¾″H
						4								
AM	BL	WT	AM	WT	AM	WT	AM	BL	RD	WT	BN	DB	BN	DB

AM Amber
BL Blue
BN Brushed Nickel
DB Dark Bronze
RD Red
WT White

LED MR16 (ORDER SEPARATELY)

Model	Finish	Power	CCT	Volt	Lumens	Average Life	CRI	Beam	Photometry
MR16LED-BAB	BK Black WT White	8W	3000K	12V	450	25,000 Hours	85	35°	

Q-X18 18" Q-X24 24" BN Brushed Nickel Q-X36 36" Q-X48 48"

EXTENSIONS (ORDER SEPARATELY)

Example: MR16LED-BAB-WT

See Next Pages for Canopy & Adapter Options

WAC Lighting www.waclighting.com Phone (800) 526.2588 • Fax (800) 526.2585 Headquarters/Eastern Distribution Center 44 Harbor Park Drive • Port Washington, NY 11050 Phone (516) 515.5000 • Fax (516) 515.5050 Western Distribution Center 1750 Archibald Avenue • Ontario, CA 91760 Phone (800) 526.2588 • Fax (800) 526.2585

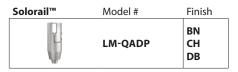
ROLLS - model: 190

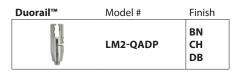
Low Voltage Quick Connect™ Luminaire

WAC LIGHTING

Responsible Lighting®

QUICK CONNECT™ ADAPTERS (order one per fixture)





W Track



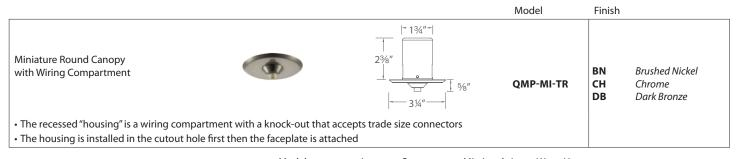




Flexrail1™ HM1-EN50 DB PT

Monopoint Canopies (Remote Transformers Required)

- · Order remote transformer separately
- No visible hardware



Class 2 Enclosed Electronic Transformers

	Model	Input	Output	Min Load	L	W	Н	
c (UL) us	EN-1260-RB2 EN-2460-RB2 EN-24100-RB2	120V 120V 120V	12V, 60W 24V, 60W 24V, 96W	1W 1W 1W	6½"	15/8" 15/8" 15/8"	11/4"	Fits through small openings
c(U)us	EN-12120-RB2 EN-12180-RB2 EN-12300-RB2	120V 120V 120V	12V, 2 × 60W 12V, 3 × 60W 12V, 5 × 60W	1W	6" 6¾" 8½"	3¼" 35/8" 45/8"	ว 5/5″	Includes LED indicator lights and integral push in terminals

Round Canopy for Junction Box	•	4½"	QMP-1RN-TR	BN CH DB WT	Brushed Nickel Chrome Dark Bronze White
 Mounts over a standard 4" junction box Base plate covers junction box opening, 	the canopy attaches to base plat	e with a metal nut		VVI	writte
Square Canopy For Junction Box	•	4½"	QMP-1SQ-TR	BN CH	Brushed Nickel Chrome
 Mounts over a standard 4" junction box Base plate covers junction box opening, 	the canopy attaches to base plat	e with metal nut		DB	Dark Bronze

Class 2 Non-Enclosed
Electronic Transformer

	Model	Input	Output	Min Load	L	W	Н	
171 us	EN-1260-R2	120V 50/60Hz	12V, 60W	1W	2¾"	13⁄8″	1″	All Connections must be made in an enclosure for proper installations

WAC Lighting www.waclighting.com Phone (800) 526.2588 • Fax (800) 526.2585

ROLLS - model: 190

Low Voltage Quick Connect™ Luminaire

WAC LIGHTING

Responsible Lighting®

Monopoint Canopies (Integral Transformers)

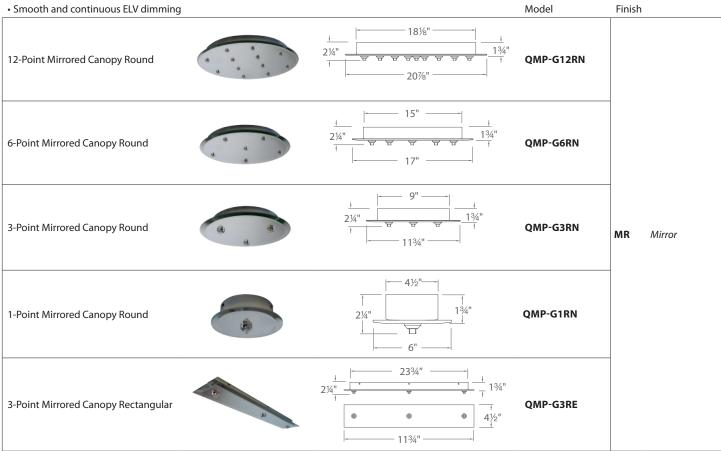
- 1W minimum load
- 60W Integral electronic transformer
- · Smooth and continuous ELV dimming

• For use with a 4" junction box; includes optional collar for shallow junction box Model Finish BN **Brushed Nickel** 13/4" **Adapter Canopy** QMP-60ERN CH Chrome Dark Bronze DB BN **Brushed Nickel** Sloped Ceiling Canopy CHChrome QMP-S60ERN Dark Bronze DB • Swivels up to 45° in either direction and will accept all WAC Lighting Quick Connect™ pendants and fixtures

Example: QMP-60ERN-BN

Mirror Glass Multipoint Canopies (Integral Transformers)

- 1W minimum load
- 60W Integral electronic transformer for each drop



Example: QMP-G6RN-MR